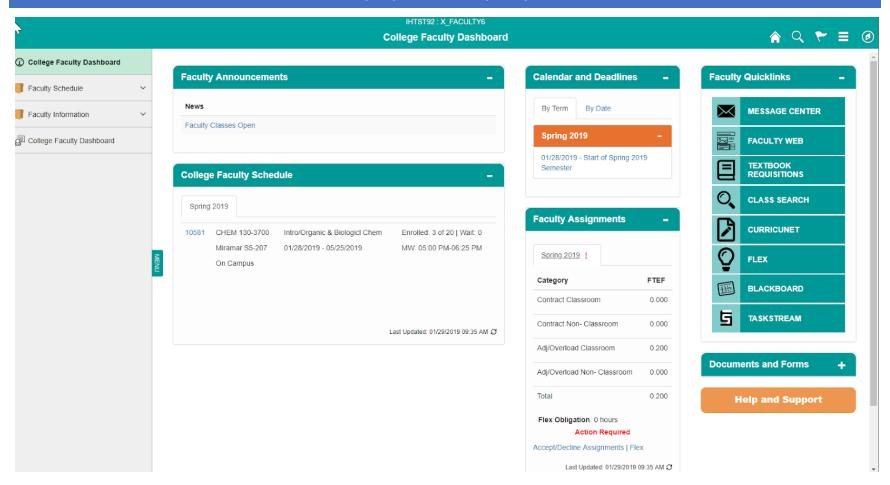
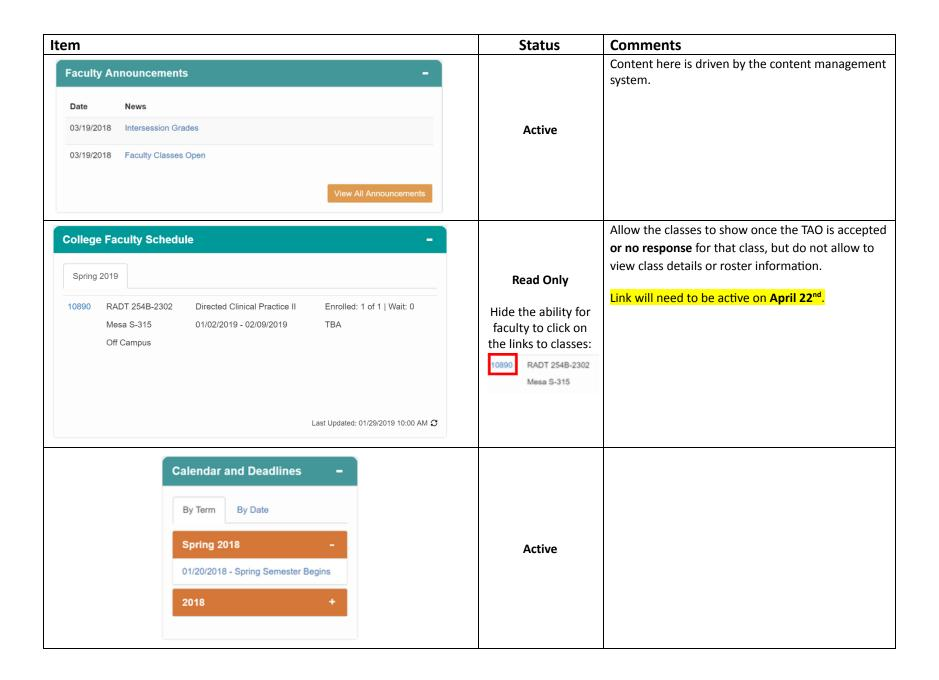
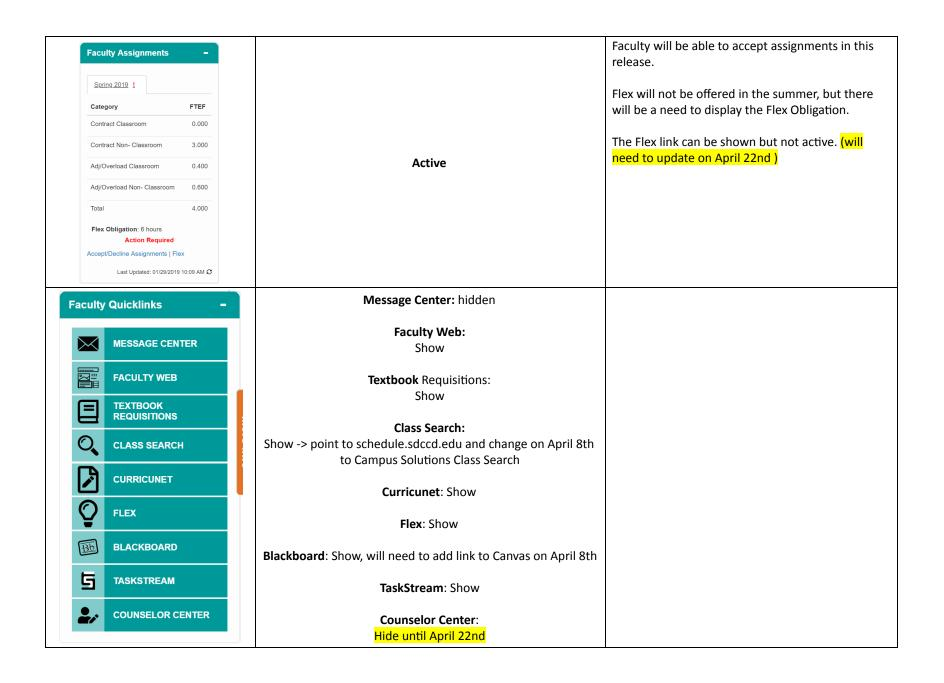
PORTAL RELEASE DOCUMENT

CONTENTS	
MARCH 13 RELEASE – FACULTY ASSIGNMENT ACCEPTANCE (TAO) FOR COLLEGE (UGRD) ONLY	3
APRIL 8TH GO LIVE – GUEST PORTAL AND CLASS SCHEDULE	7
Prospective Student Portal	7
Website changes	8
faculty portal updates - april 8th (College only)	8
College Portal Updates	8
Student Portal version 2.0 – April 22nd go live	9
My Awards - LIVE	10
My-To List – Live	10
Calendar and Deadlines – LIVE	11
My Success Path – VARIES	11
Student Quicklinks	13
Student Store - Release 3	14
My Classes Portlet	15
My Finances - May 20	17
My Personal Information – April 22	17
April 22 RELEASE – FACULTY portal Updates (COLLEGE ONLY)	18
CE Student Dashboard - (Target – May 20)	22
CE Faculty Dashboard - (Target – May 13)	22
Appendix	23

MARCH 13 RELEASE - FACULTY ASSIGNMENT ACCEPTANCE (TAO) FOR COLLEGE (UGRD) ONLY



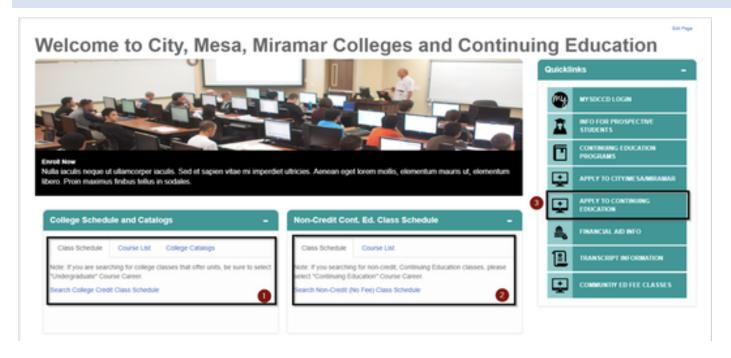




Faculty Schedule Class Search My Schedule Class Roster Grade Roster Attendance Add Codes Follow-Up Teaching Hours	Hidden	This folder will need to be hidden as the schedule and other functions related to classroom management will not be available until closer to registration.
Faculty Information ^	Show (?)	Note: Currently the Message Center is pointing to the "Staff Message Center" Instead it should go to: /psp/CSTST92/EMPLOYEE/SA/c/ X_CS_CUST_MNU.X_SS_MSG_CTR.GBL Link text on the customization will need to change to "Message Center" Add Personal Data Summary
Documents and Forms + Help and Support	Active	This will be maintained through portal content management.

APRIL 8TH GO LIVE – GUEST PORTAL AND CLASS SCHEDULE

PROSPECTIVE STUDENT PORTAL



- College schedule and catalogs April 8
 - 1. Search College Credit Class Schedule should point to PeopleSoft Schedule Search
 - 2. Course List should point to online college catalog
 - 3. College Catalogs are content management driven and will point to college catalogs
- CE Schedule and Catalogs Show but note changes for May 13
 - 1. **Pre-May 13** Point to the existing http://www.sdce.edu/schedule#/menu
 - 2. On May 13: Replace link to class schedule to point to CE Class Schedule
 - 3. Show Course List
- Apply to Continuing Education (May 20)
 - 1. **Pre-May 20-** Point to http://www.sdce.edu/services/registration-enrollment
 - 2. May 20- Point to FDD 282 CE Online App

QuickLinks

- 1. mySDCCD Login points to https://myportal.sdccd.edu
- 2. Info for Prospective Students Goes to http://www.sdccd.edu/future-students
- 3. Continuing Education Programs points to https://www.sdce.edu/programs
- 4. Apply to City/Mesa/Miramar Points to https://applyonline.communitycollege.net/studentappview.cfm
 - On April 22nd- change link to http://apply.sdccd.edu
- 5. Apply to Continuing Education:
 - Pre-May 20- Point to http://www.sdce.edu/services/registration-enrollment
 - May 20- Point to FDD 282 CE Online App
- 6. Financial Aid Info http://www.sdccd.edu/financial-aid-scholarships
- 7. Transcripts Information http://www.sdccd.edu/students/transcripts
- 8. Community Ed Fee Classes https://sdccd.augusoft.net/
- Hide Calendar and Deadlines Pagelet

WEBSITE CHANGES

• Add Summer 2019 class schedule link to College Websites

FACULTY PORTAL UPDATES - APRIL 8TH (COLLEGE ONLY)

- Add Canvas link, add text (Summer/Fall)
- Change Blackboard link to say (Spring)
- Change link of class search to Faculty Class Search destination (no text change)
 - Change to point to Faculty/Advisor Class Search:

Page SSR_CLSRCH_ENTRY Component CLASS_SEARCH

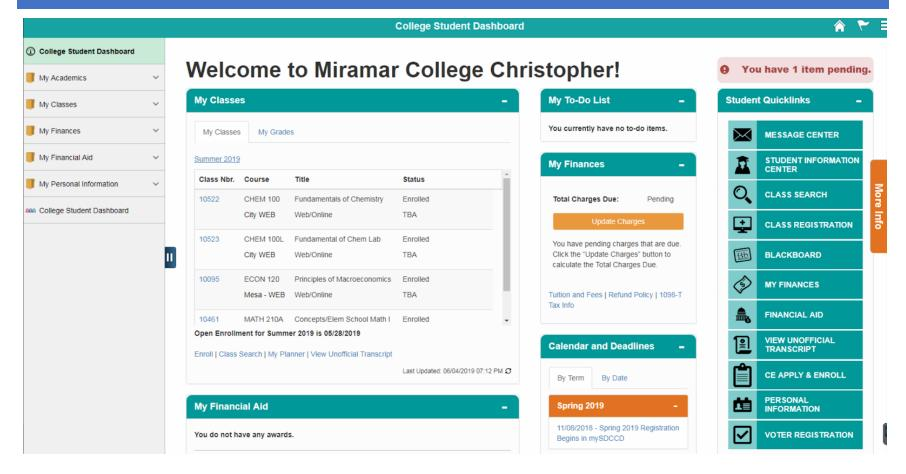
Menu SA LEARNING MANAGEMENT

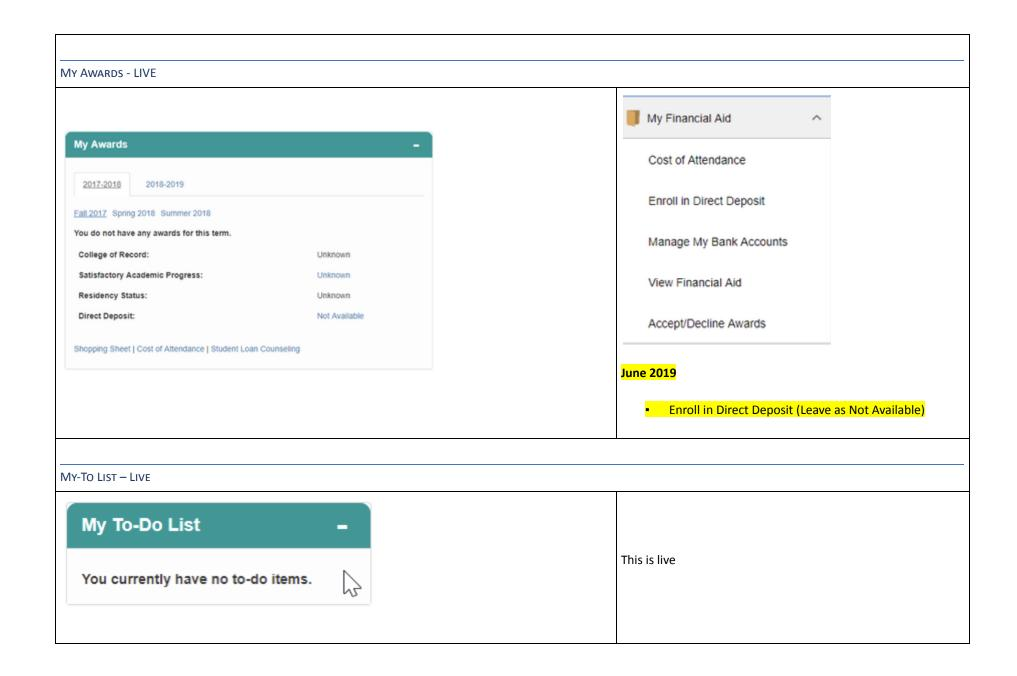
COLLEGE PORTAL UPDATES

• Change link of class search to Student Self-Service Class Search

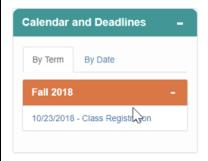
Menu: SA_LEARNER_SERVICES Component: CLASS_SEARCH Page: SSR_CLSRCH_ENTRY

STUDENT PORTAL VERSION 2.0 – APRIL 22ND GO LIVE





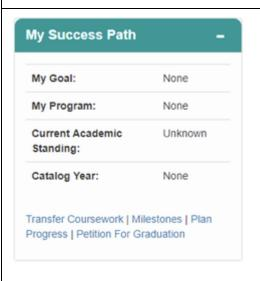
CALENDAR AND DEADLINES - LIVE



This section is maintained by CMS, will initially just place in the Academic Calendar dates located

at: https://www.sdccd.edu/students/dates-and-deadlines/inde x.aspx

My Success Path – VARIES



Show the content of the portlet, but hide the links at the bottom according to the following release windows:

- My Goal, My Program, Current Academic Standing, Catalog Year - Active
- Transfer coursework April 22
- Milestones April 22
- My Education Plan April 22
- What-If Report April 22
- Petition for Graduation Hide
- Graduation Status Hide

Refer to IHSIT for links

My Academics	^
Plan By Requirements	
Plan Courses From The Cata	alog
View My Milestones	
View Transfer Credit Report	

STUDENT QUICKLINKS



MESSAGE CENTER



STUDENT INFORMATION CENTER



CLASS SEARCH



CLASS REGISTRATION



BLACKBOARD



MY FINANCES



FINANCIAL AID



VIEW UNOFFICIAL TRANSCRIPT



CE APPLY & ENROLL



PERSONAL **INFORMATION**



VOTER REGISTRATION

Message Center - Active

Student information – Active

Class Search – Point to PS Class Search (April 8)

Class Registration - Now - Points to Reg-e

Class Registration – Point to PeopleSoft Enroll (April 22)

SSR_SSENRL_CART Page SSR_SSENRL_CART Component Menu SA LEARNER SERVICES

Blackboard -

- Pre-April 8 Points to Blackboard (Add text (Spring))
- April 8 Add Canvas link (Add text (Summer))
- 5/31/2019 Disable Blackboard Link, remove (Summer) text on Canvas link

My Finances - May 20

Financial Aid – Active

View Unofficial Transcript – April 22

Request Official Transcripts - June 24

Point to:

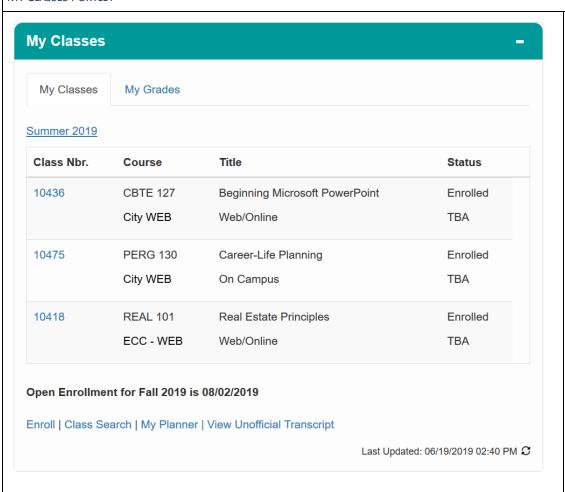
https://www.sdccd.edu/students/transcripts/index.aspx

June 24th -switch to new link

Personal Information – April 22

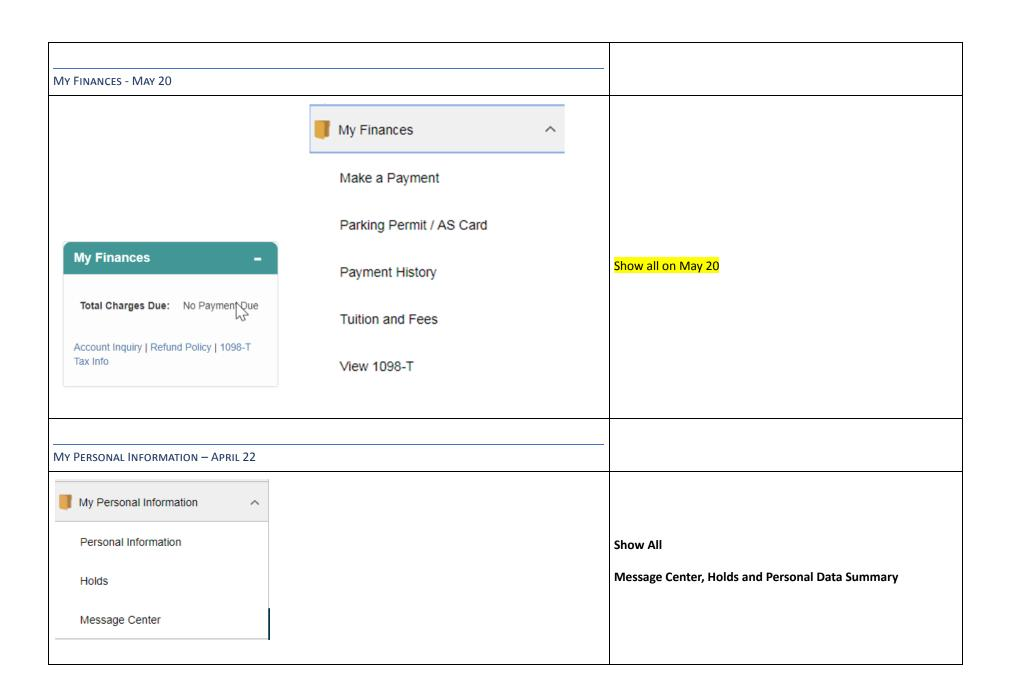
STUDENT STORE - RELEASE 3 [May 20] Associated Students Membership will point to Miscellaneous Purchases o (Note Will need to change to javascript:openNavItem('X_IH_STUDENT_SEL F_SERVICE', 'XIH_S201810251237428935311068');) Bookstore will point to each bookstore (pop-up where they select, thought we had this as a modal window) **My Student Store** o City: http://www.bookstore.sdccd.edu/city o Mesa: http://www.bookstore.sdccd.edu/sdcc mesa o Miramar: http://www.bookstore.sdccd.edu/ Associated Students Membership miramar Bus Pass - Points to: https://www.sdccd.edu/students/transportation-a Bookstore nd-parking.aspx [May 20] Parking Permit – Points to Miscellaneous **Purchases Bus Pass**

My Classes Portlet

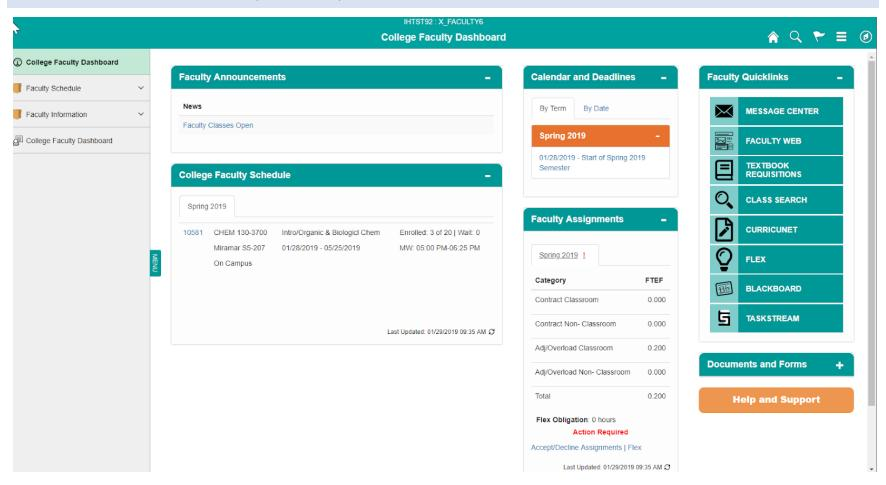


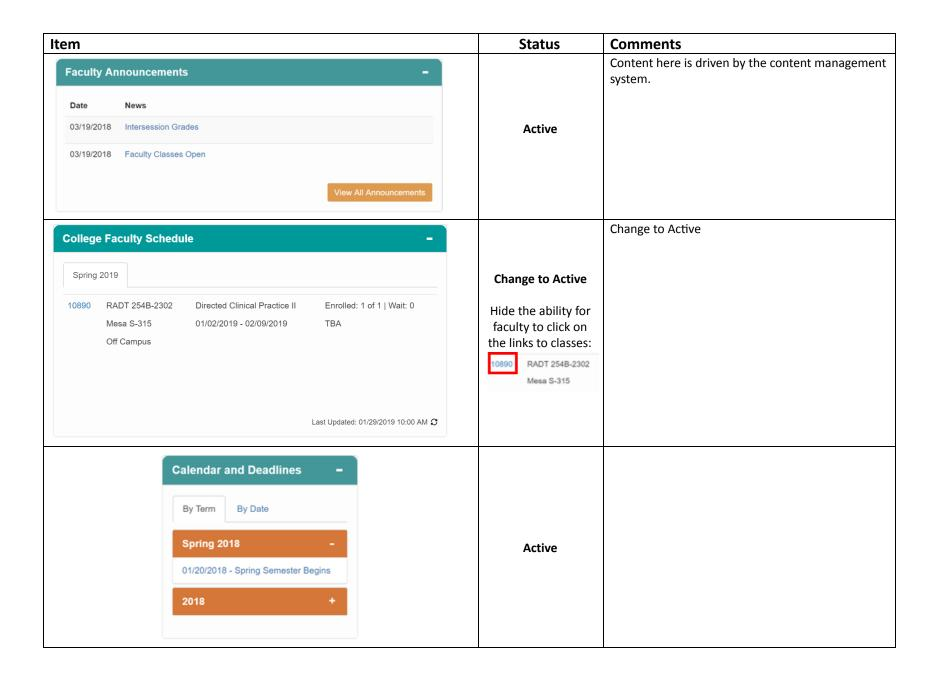
- Class Schedule April 22
- Grades April 22
- Enroll April 22
- Class Search April 22
- My Planner April 22
 - o This should go to the student planner
- View Unofficial Transcripts April 22

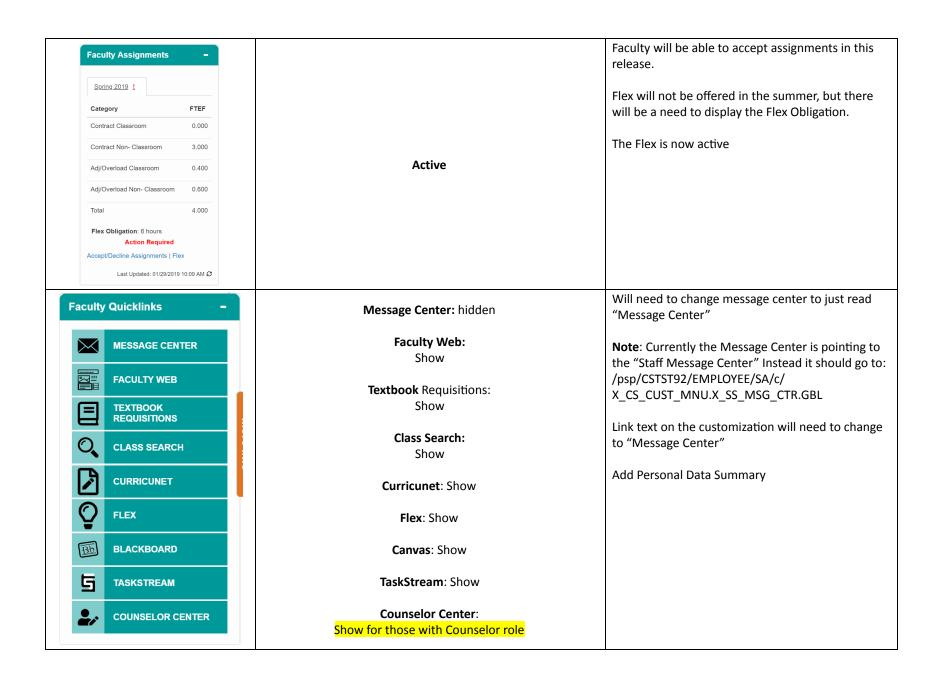
Class Search	
My Planner	
My Class Schedule	
View Unofficial Transcript	
Request Official Transcript	
Browse Course Catalog	
Enrollment: Add Classes	
Enrollment: Drop Classes	
Enrollment: Edit a Class	
Enrollment: Swap Classes	



APRIL 22 RELEASE - FACULTY PORTAL UPDATES (COLLEGE ONLY)







Class Search My Schedule Class Roster Grade Roster Attendance Add Codes Follow-Up	Active	Please go ahead and show
Faculty Information Message Center Documents and Forms + Help and Support	Hide Message Center Show Personal Information	Note: Currently the Message Center is pointing to the "Staff Message Center" Instead it should go to: /psp/CSTST92/EMPLOYEE/SA/c/ X_CS_CUST_MNU.X_SS_MSG_CTR.GBL Link text on the customization will need to change to "Message Center" Add Personal Data Summary This will be maintained through portal content management.

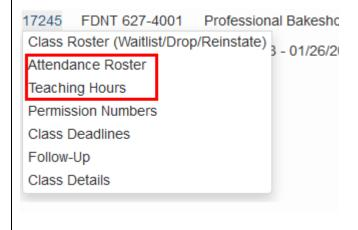
CE FACULTY DASHBOARD - (TARGET - MAY 13)



Go-Live Dates:

- CE Faculty Portal Go-Live is May 13th.
- 725 Faculty Center Go-Live is May 20th
- Other go-live date is June 10th for more functionality

Show as-is except for the following items indicated in the next two rows.



Faculty Drop-Down when clicking on CRN. This is for both CE and CE HS Pagelets

Show:


Class Roster Class Deadlines Class Details

Hide until May 20th (FDD 725 is ready):

Permission Numbers Follow-Up

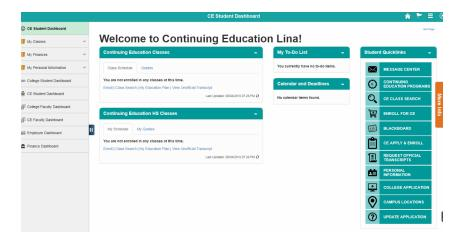
Hide until June 10th:

Attendance Roster Teaching Hours Grade Roster



CE STUDENT DASHBOARD - (TARGET - MAY 20)

Show entire portal as is



APPENDIX

How to add content item as a navigation:

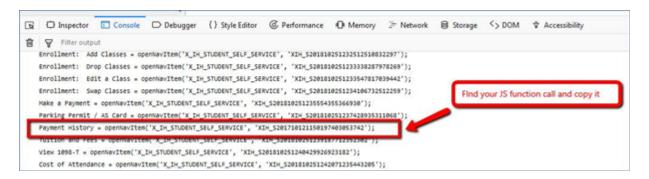
How to use the CMS to create a link to a local CREF

(2019-02-20: Provided by Ryan Block via email)

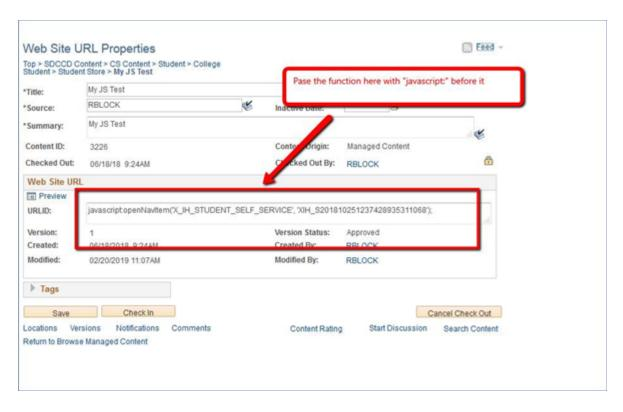
- 1. Go to the page that has the link you want to point to (ie. Student Dashboard).
- 2. Open up Fire Bug or you can use chrome and click on Inspect and go to the console tab.
- 3. Right click on the side navigation menu
- 4. Enter the JS function getNavColItemNames(); and hit enter



5. Look at the console results and find the link you are interested in and copy it to your clipboard



- 6. Find the CMS URL you want to edit, or add a new one.
- 7. Paste the JS function in the URLID field with "javascript:" in front of the function name.



8. Go to the CMS link in the pagelet and click on it and your page should now load.

